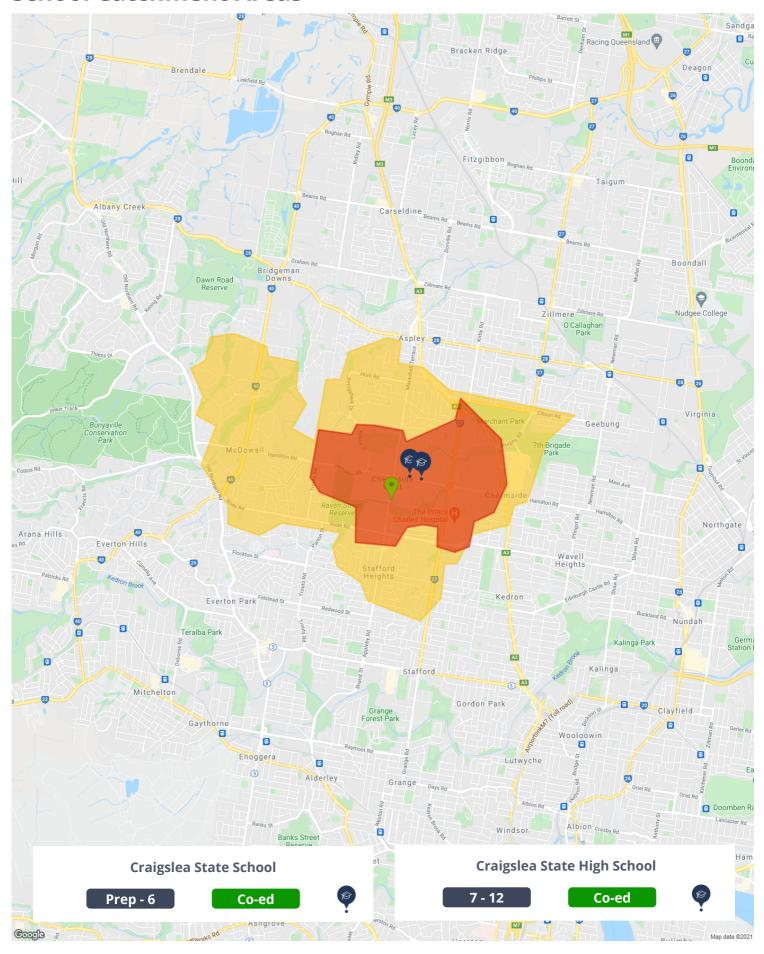
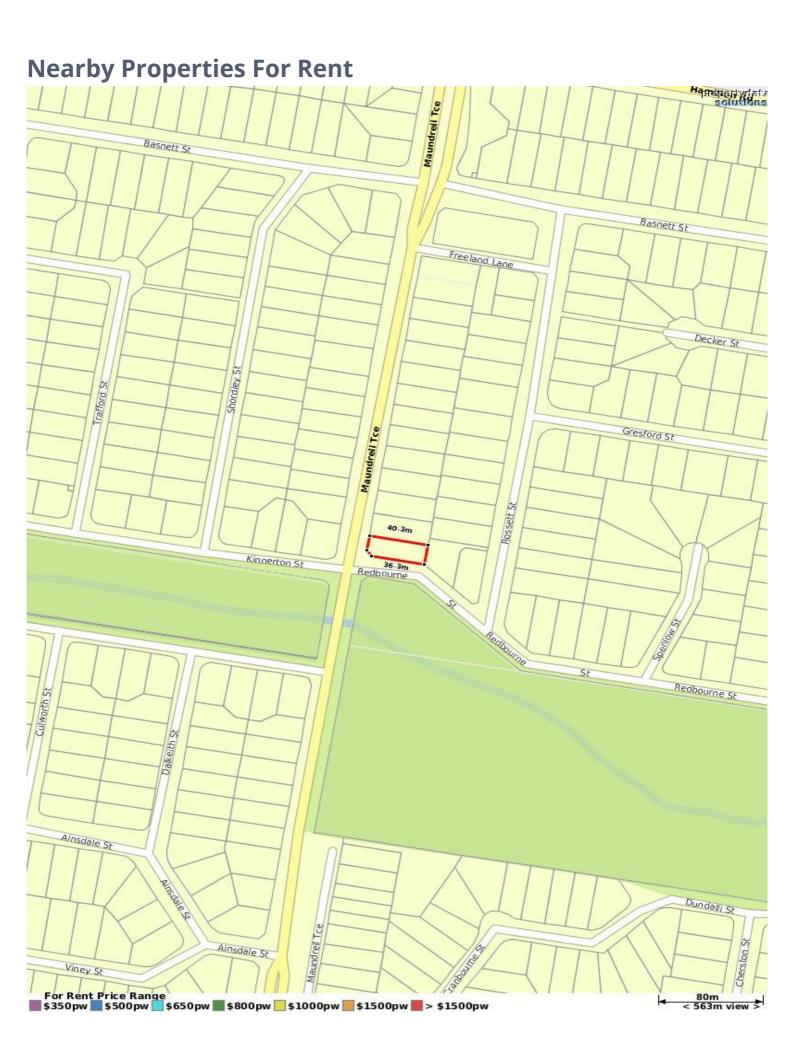
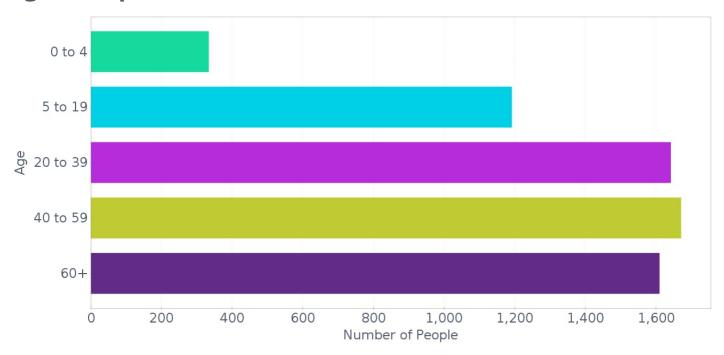


School Catchment Areas

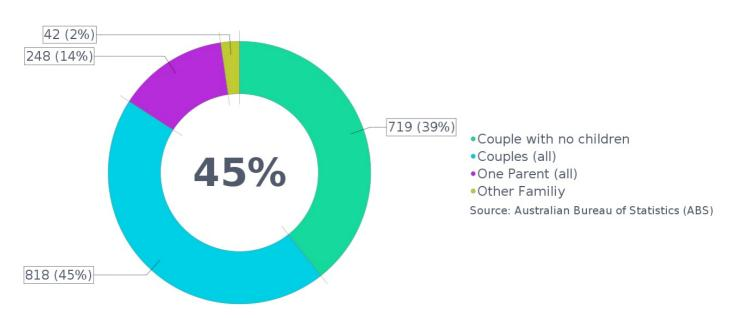




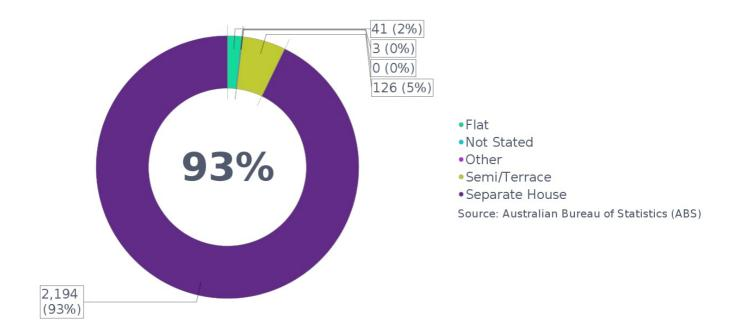
Age of Population (2016)



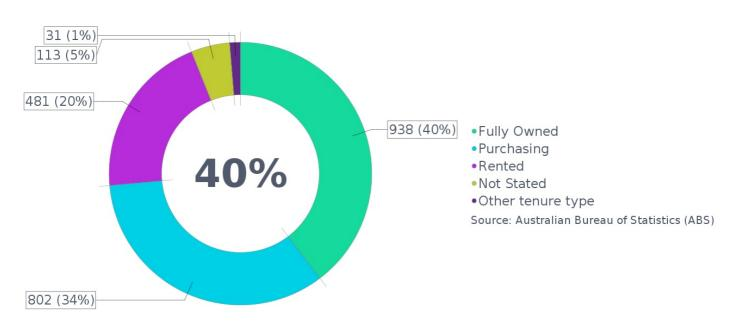
Family Composition (2016)



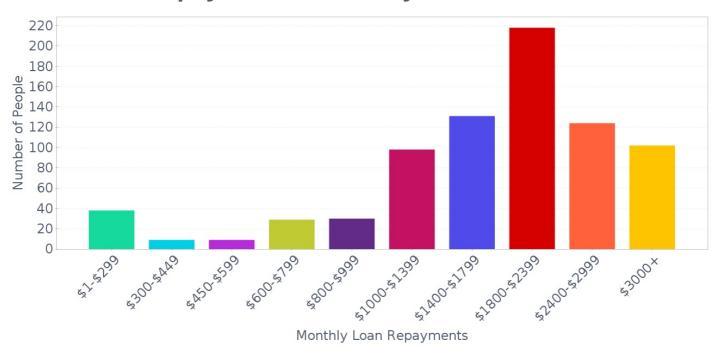
Dwelling Structure (2016)



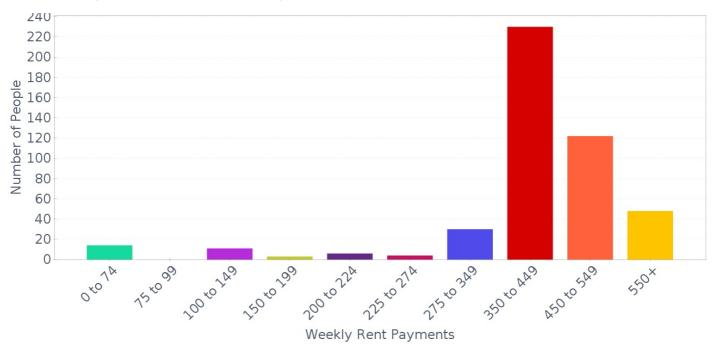
Home Ownership (2016)



Home Loan Repayments - Monthly (2016)



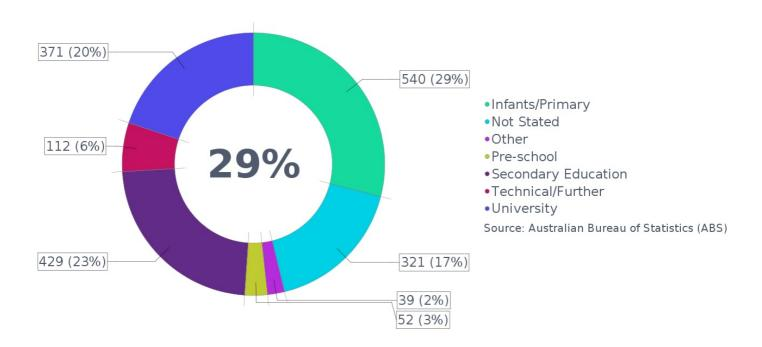
Rent Payments - Weekly (2016)



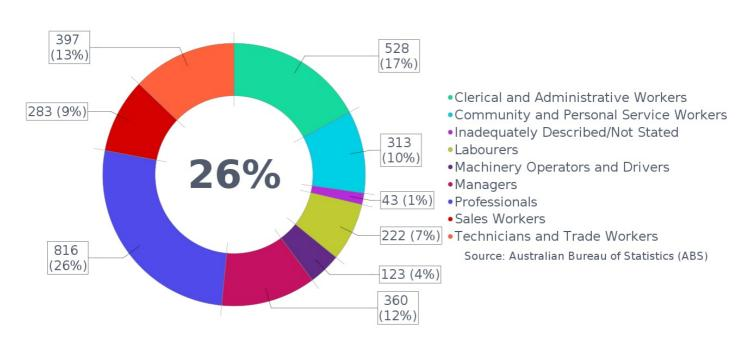
Household Income - Weekly (2016)



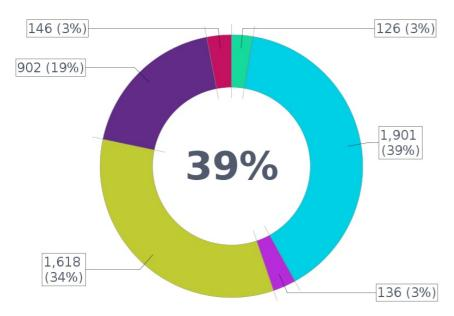
Non-School Qualification: Level of Education (2016)



Occupation (2016)



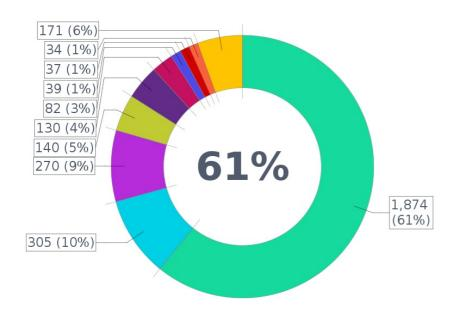
Employment (2011)



- Employed: away for work
- Full-Time
- · Labour force status not stated
- Not in the labour force
- Part-Time
- •Unemployed, looking for work

Source: Australian Bureau of Statistics (ABS)

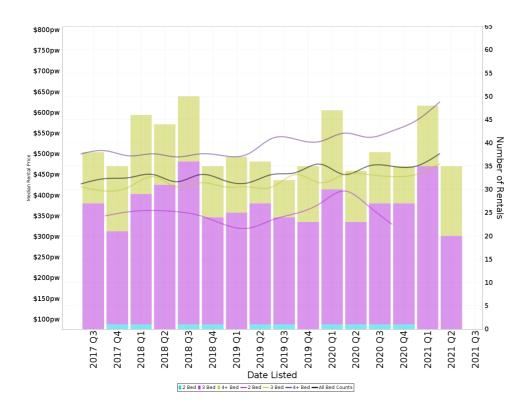
Method of Travel to Work (2016)



- •Car (driver)
- Did not go to work
- Bus
- · Car (Pas.)
- Worked at home
- Walked only
- •Train & Car (driver)
- Motorbike/scooter
- Train
- Other Categories

Source: Australian Bureau of Statistics (ABS)

Median Weekly Rents (Houses)



Suburb Sale Price Growth

+8.0%

Current Median Price: \$672,000 Previous Median Price: \$622,500

Based on 236 registered House sales compared ov the last two rolling 12 month periods.

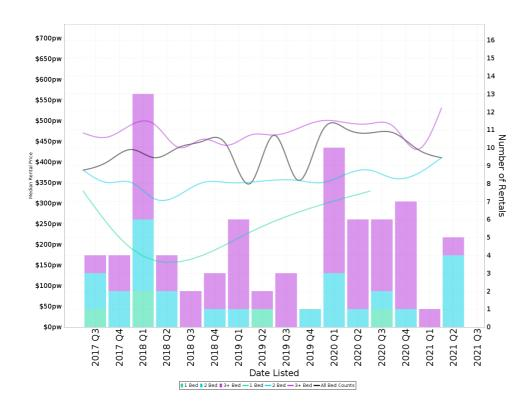
Suburb Rental Yield

+3.4%

Current Median Price: \$672,000 Current Median Rent: \$445

Based on 163 registered House rentals compared over the last 12 months.

Median Weekly Rents (Units)



Suburb Sale Price Growth

-7.0%

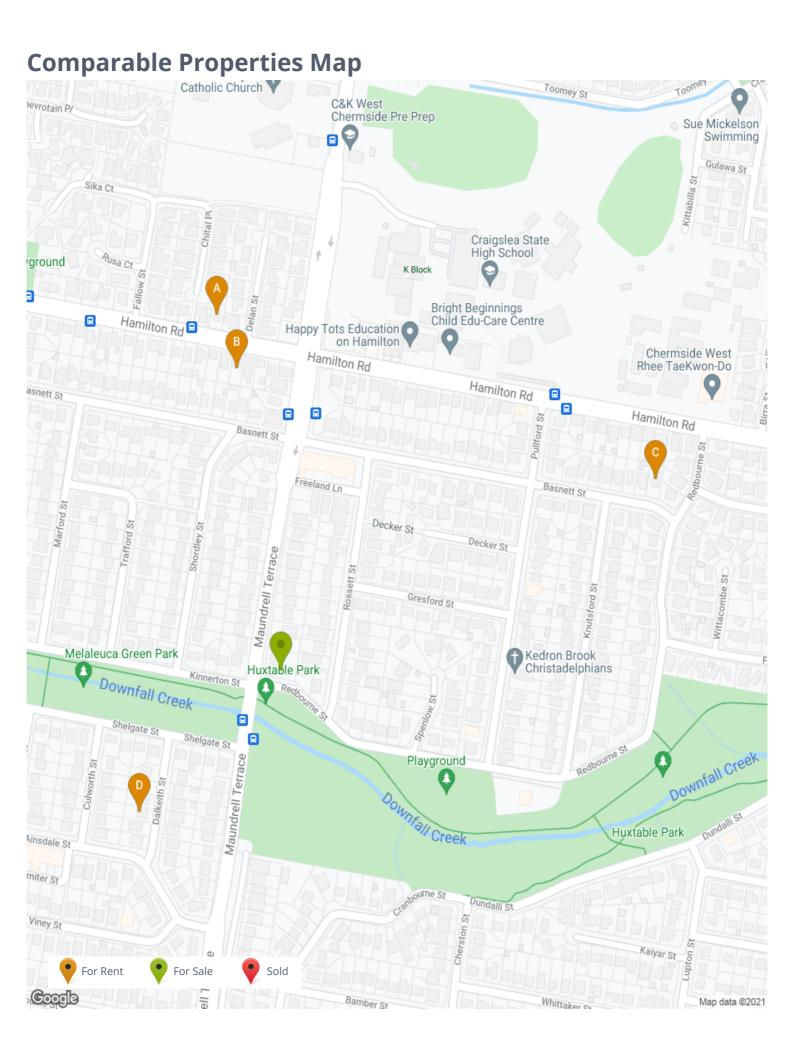
Current Median Price: \$520,000 Previous Median Price: \$559,000 Based on 16 registered Unit sales compared over the last two rolling 12 month periods.

Suburb Rental Yield

+3.8%

Current Median Price: \$520,000 Current Median Rent: \$380

Based on 25 registered Unit rentals compared over the last 12 months.



Nearby Comparable Rental Properties

There are 4 rental properties selected within the radius of 500.0m from the focus property. The lowest for rent price is \$485 and the highest for rent price is \$620 with a median rental price of \$510. Days listed ranges from 7 to 37 days with the average currently at 17 days for these selected properties.

22 CHITAL PL, CHERMSIDE WEST 4032



Property Type: House Area: 547 m² RPD: L29 RP893996

Features:

UBD Ref: Brisbane - 119 J13 🚝 4 😩 2







Current Rent Price: Leased by Caleb Reis! First Rent Price: \$600 pw Entertainers Dream!

Month Listed: July 2021* (Rented)

Days on Market: 7 Days



708 HAMILTON RD, CHERMSIDE WEST 4032



Property Type: House Area: 620 m² RPD: L9 RP79033

Features:

UBD Ref: Brisbane - 119 J13 🚊 **4** 🔄 **1**







Current Rent Price: \$485 per week First Rent Price: \$485 per week Month Listed: August 2021

Days on Market: 37 Days



3 BASNETT ST, CHERMSIDE WEST 4032



Property Type: House Area: 722 m² RPD: L7 RP139593

Features:

UBD Ref: Brisbane - 119 L13







Current Rent Price: \$510 First Rent Price: \$510

Month Listed: July 2021* (Rented)

Days on Market: 10 Days



6 DALKEITH ST, CHERMSIDE WEST 4032



Property Type: House Area: 607 m² (120 m²) RPD: L35 RP91298

Features:

UBD Ref: Brisbane - 119 H15







Current Rent Price: \$620 First Rent Price: \$620

Month Listed: August 2021* (Rented)

Days on Market: 15 Days



Prepared on 16/09/2021 by Pure Real Estate Group. © Property Data Solutions Pty Ltd 2021 (pricefinder.com.au)

2 REDBOURNE STREET, CHERMSIDE WEST, QLD 4032



Appraisal Price

This market analysis has been prepared on 16/09/2021 and all information given has been based on a current market analysis for the property listed above. Based on this, we believe this property to be estimated in the following range:

\$510pw to \$540pw

Contact your agent for further information:

Name: Pure Real Estate Group

Mobile: 0406 743 965

Office: Pure Real Estate Group

Office Phone: 07 3217 2915

Email: russell@purere.com.au